CC100

CLASSIC, STRIKING & VERSATILE



Nestled quietly within the heart of Monaco is our small, but perfectly formed factory, hand-crafting espresso machines since 1956. We combine a genuine passion for innovation and coffee excellence, with exceptional quality and reliability to produce the finest machines for any circumstance or environment.



www.conti-espresso.com



The CC100 range is our benchmark all-rounder, with a classical somewhat retro design, this machine finds itself at home in any environment.

Simplicity, elegance, and purity best describes our popular CC100. The exceptionally versatile range, includes a 1 group, 2 group compact, 2 group and 3 group machines, so it really is a machine for everyone.

With striking aesthetics, which include satin stainless-steel panels and vivid colour accents, this machine harmonizes with any environment. It is also packed with the latest technology ensuring it punches well above its weight and consistently surpasses expectations of espresso extraction and build quality.



Adjustable Temperature Using P.I.D.

Control espresso extraction temperature and perfectly match machine to bean, to encourage consistency and give results, shot after shot.

Tall Cup

No matter which configuration you choose, the CC100 is available in Tall Cup format at no additional cost, making takeaway service simple and efficient.



Pre-Infusion

Pre wet the coffee bed, helping with more even espresso extraction and greater flavour.

Additional Features:

Display Option

The display offers diagnostics and real time user information such as service reminders and boiler temperatures.

Eco Mode

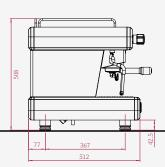
Utilising our Eco mode, reduce your power consumption by up to 40% overnight or when closed.

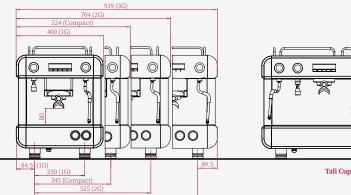
Auto Cleaning

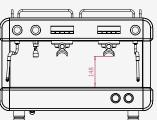
Never use a dirty machine again, simple to operate, helps to ensure your machine is 'always sparkling clean'.

Compact Model

Designed to squeeze into tight spaces whilst still packing a massive punch of performance.







2 Group Compact 1 Group 2 Group 3 Group **Colour Options:** Height (mm) 508 508 508 508 Width (mm) 400 704 919 Jet Black 524 Depth (mm) 512 512 512 512 Weight (kg) 40 51 58 72 **Traffic White** Steam Boiler Size (Litres) 5 7 11 18 Coffee Boiler Size (Litres) n/a n/a n/a n/a **Carmine Red** Group Element (W) n/a n/a n/a n/a Steam Boiler Element (W) 2000/2500 2400 2850/3300 6000 Coffee Boiler Element (W) n/a n/a n/a n/a Total Power (W) 2200/2700 2600 3050/3500 6300 Voltage (V) 230 230 230 400



Conti Monaco Email: conti@conti-espresso.com Tel: +377 93 10 43 43 www.conti-espresso.com

1 Avenue Albert II B.P.119 MC 98007 Monaco Cedex

